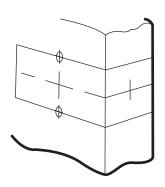
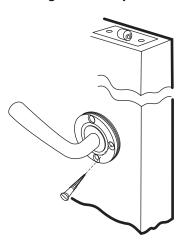


Porto and Lagos Dummy Trim

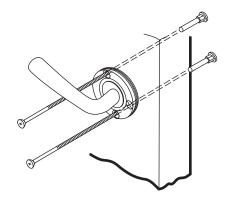
1 Mark and drill door.



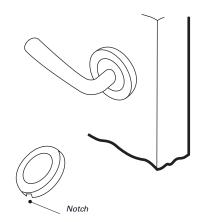
2 Drill and fit 1x wood screw for alignment only.



3 Fit through bolt fixing screws.



Fit cover plates over handles, ensure notch is at the bottom.



With this fixed dummy set we recomend using our roller bolt latch product code RB601 available in satin chrome plated, polished brass, chrome plated or antique brass plated.

