S110



PRODUCT:

Door closer with standard arm.

APPLICATION:


For single action door (right and left opening). For doors where aesthetics is important. For both outside and inside doors.

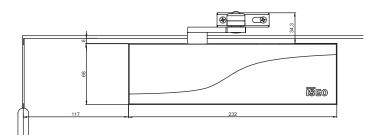
KEY POINTS:

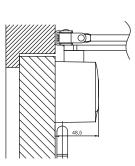
Quick and easy to install, this door closer is suitable for fire resistant doors according to the European market. Two valves adjust the closing speed on two separate areas. Backcheck valve enable to protect door and wall against sudden openings due to wind effect. All valves on front face for an easy adjustment. Force screw to adjust the door strength and to be well suited to user' needs. Its new design enhances the door.

CERTIFICATION:

CE marking









TECHNICAL FEATURES:

Force:

- 2-4 for doors max width 1100 mm
- Change force by screw

Opening max: - 180°

Valves adjustment:

- Closing speed (180°-15°)
- Latching action (15°-0°)
- Backcheck

Version:

- With standard arm
- With hold open arm

Colour version:

- Silver
- White
- Black

Dimension:

- 232x68x48,5 (body)

www.**iseo**.com